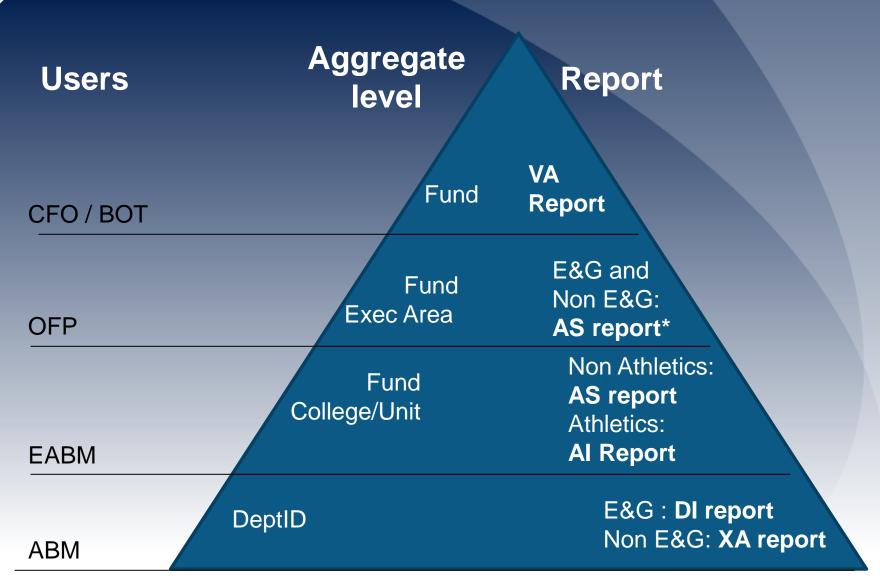
Financial Reporting Training



Agenda

- 1. nVision Financial Reports:
 - Variance Analysis
 - Available Budget
- 2. Budget Inquiries & Budget Status Report
- 3. Overview of some useful Queries
- 4. Drill down
- 5. Running Queries & nVision in the Reporting Database





*A modified version of the AS showing subtotals per EA and College is being tested



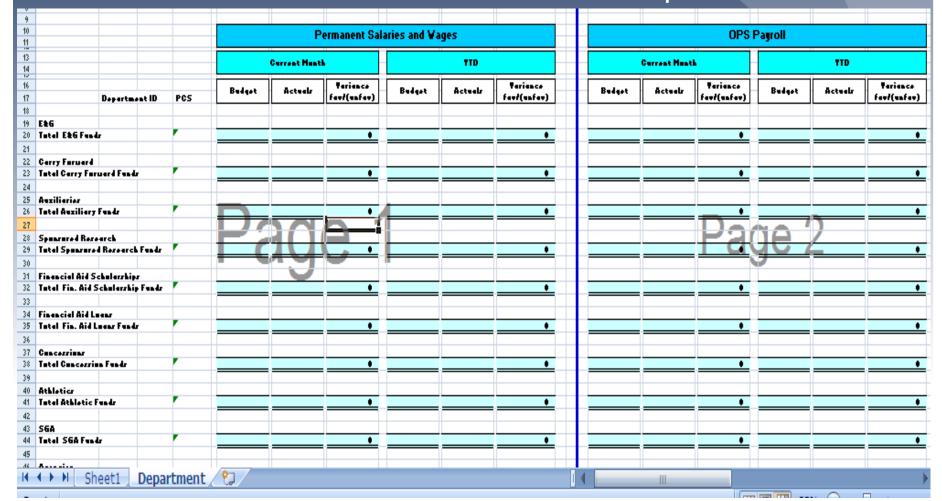
Reports Inventory: Variance Analysis The VA Report

	3	Florida International University									
	4	Budget vs. Actual									
	5	All funds									
	6	For the period ended 2009-03-31									
	7	. or the portion change 2000 co or									
	8		Annual Budge	et			Year To Date				
	9		rumaar saag.				Tour To buto				
					Yariance				Variance		
	10				+ fav / (-) unf	av			• fav / (-) un	fav	
			Peoplesoft Budget	BOT Budget Submission	*	×	Budget	Current Year Actual	\$	×	Last Year Actual
_	11										
	13	Revenues									
	45	E&G	357,764,326	329,164,302	28,600,024	8%	273,618,967	269,017,630	(4,601,337)	-2%	274,725,416
	140	Auxiliary Enterprises	112,499,397	117,229,910	(4,730,513)		89,078,395	93,262,070	4,183,675	5%	89,315,055
	169	Sponsored Research	85,170,573	85,170,573	, o	0%	63,037,986	57,429,278	(5,608,708)	-9%	60,680,394
	191	Student Scholarships	75,998,852	75,878,000	120,852	0%	72,453,006	75,657,228	3,204,222	4%	68,912,041
	200	Student Loans	0	132,700,000	(132,700,000)	100%	0	116,531,092	116,531,092	100%	96,306,149
	208	Concessions	447,201	441,034	6,167	1%	334,567	264,590	(69,976)	-21%	272,868
	229	Intercollegiate Athletics	17,087,439	17,672,439	(585,000)	-3%	13,992,768	14,499,697	506,929	4%	13,414,259
	249	Activities and Service	10,562,766	10,459,043	103,723	1%	8,593,521	8,407,840	(185,681)	-2%	8,729,799
	250	Total University Budgeted Revenues	659,530,554	768,715,301	(109,184,747)	-17%	521,109,210	635,069,425	113,960,216	22%	612,355,981
	251										
	252	Expenses									
	513	E&G	357,095,556	336,112,801	20,982,754	6%	276,383,539	249,137,021	27,246,518	10%	256,389,296
	762	Auxiliary Enterprises	106,032,670	99,335,670	6,697,000	6%	75,246,314	86,668,018	(11,421,705)	-15%	73,639,482
	990	Sponsored Research	80,851,284	84,860,573	(4,009,289)	-5%	59,944,746	61,134,627	(1,189,881)	-2%	59,111,212
	997	Student Scholarships	75,178,190	75,058,000	120,190	0%	73,116,889	77,962,617	(4,845,728)	-7%	67,686,715
	1005	Student Loans	0	132,700,000	(132,700,000)	100%	0	7,979,959	(7,979,959)	100%	7,291,625
	1056	Concessions	491,840	435,760	56,080	11%	365,047	258,247	106,800	29%	240,211
	1252	Intercollegiate Athletics	20,522,266	19,019,426	1,502,840	7%	16,608,216	16,283,935	324,280	2%	13,725,646
	1391	Activities and Service ***	5,765,388	10,275,037	(4,509,649)	-78%	4,444,227	3,866,898	577,329	13%	4,398,480
	1392	Total University Budgeted Expenses	645,937,194	757,797,268	(111,860,073)	-17%	506,108,977	503,291,322	2,817,655	1%	482,482,667

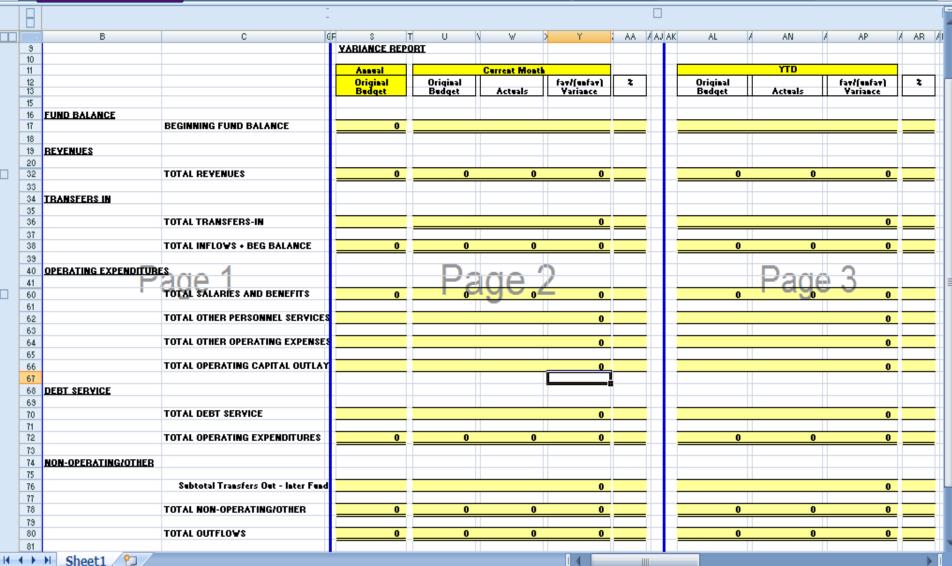
Reports Inventory: Variance Analysis The AS report

Variance Categories:

Perm. Salaries OPS OCO OOE Total Expenses Revenue



Reports Inventory: Variance Analysis The XA report



Reports Inventory: Variance Analysis The DI report

		С	C N	(P	¢ R	\$ T	Ų V V	AE/	AG	A AI	A AK	A AM AAV	A AX	A AZ	BB BB	₿ BD
	2															
Г	3		Rea	uest Name:	2RID2				R	equest Name:	ZRIDZ			Request Name:	2RID2	
	4			port Title:	2RTT2					Report Title:	2RTT2			Report Title:	ZRTTZ	
\vdash	5	Roll Up	Level Name or D			PTIDZ	Roll U	рет		Department:	ZSFY,QDEPT	ID≵ Roll	Jp Level Name	or Department:	\$\$FY,QDEPTI	D٤
	6			riance For:		SCR1,QDEPT				Variance For:	≱DES,FDESC			Variance For:	ZDES,FDESCE	1, Q DE
	7															
	8			As of Date:	ZASDZ			4		As of Date:	ZASDZ			As of Date:	ZASDZ	
	9							-								
	10 11		Yariance Repo	ort				+								
_	"				-											
1	12		Assest		Current Mor	ith				YTD				Year Over Yea	r	
	13		Original	leaipin0	Mth	far/(unfar)			Original	YTD	far/(unfar)		Last YTD	YTD	far/(unfar)	
	4		Budget	Budget	Actuals	Variance	Z	L	Budget	Actuals	Variance	Z	Actuals	Actuals	Variance	1
	15			. 4				+			-			_		
	16 17	Description						+		Pa(A 7			Page	- 3	
		TOTAL SALARIES AND BENEFITS	4 W &	0	0	0			0	0,	0		0		0	
	37	TOTTLE VILLITIES THE BEILET ITS	<u> </u>		"			т					·		1	
	_	TOTAL OTHER PERSONNEL SERVI	CES			0					0				0	
(39															
		TOTAL OTHER OPERATING EXPER	ISES			0		_			0				0	
	\$1 10	TATU BERT APRILIA					_	-								_
	\$2 \$3	TOTAL DEBT SERVICE				0		-			0				0	
		TOTAL OPERATING CAPITAL OUT	LAY			0					0				0	
	15							т								
		GRAND TOTAL	0	0	0	0			0	0	0		0	0	0	
ı	\$7							Ц								
ı	\$8															
ı	19					nfavorable timing					s favorable or unfac	-				
	50		Deficits/Saving												t will not be incurred.	
:	31		³ Savinas to Rea	llocate-Repre	sent expenses t	hat will not be util	iocal unale	th 1	Savinas to i	Reallocate-Repte	sent expenses that i	vill not be utilize	under the original	budaet cateaoru ko	morer, they are expe	cted to i

nVision Financial Reports

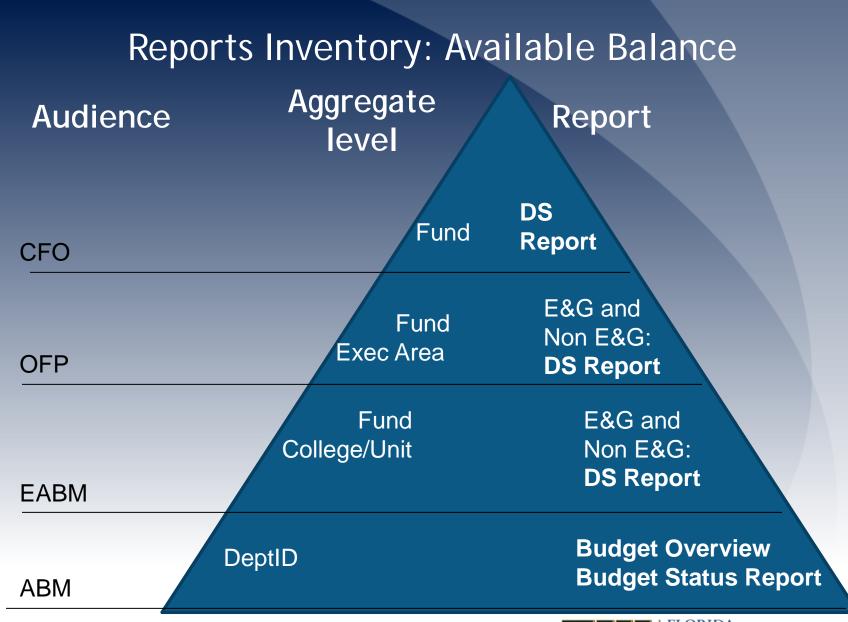
Type of Report	Before	Now
Detail Transaction Reports	DT	DT
	DI	DI
Summary Paparts	DO	
Summary Reports	XA	XA
	Al	Al
	ES	
	EC	
Evenutive Cummers	EO	AS
Executive Summary	EE	AS
	DS	
	AS	



Agenda - Update

- 1. nVision Financial Reports:
 - Variance Analysis
 - Available Budget
- 2. Budget Inquiries & Budget Status Report
- 3. Overview of some useful Queries
- 4. Drill down
- 5. Running Queries & nVision in the Reporting Database







Reports Inventory: Available Balance DS Report

5	ALL EXPENSES			As of Date:	%ASD%				
6				Executive Area:	%SFD,QDEPTID%	4			
7									
8									
9					Available	Balance			
10		Department ID	Cash Based	Adjusted				Available	
11			Budget	Budget	Pre Enc	Encumbrance	Expenses	Balance	Cash
12	E&G								
13	Total E&G Funds							0	
14									
15	Carry Forward								
16	Total Carry Forwar	d Funds						0	
17									
18	Auziliaries								
19	Total Auxiliary Fun	ds						0	
20									
21	Sponsored Resear								
22	Total Sponsored R	esearch Funds				-		0	
23									
24	Financial Aid Scho								
25	Total Fin. Aid Sch	olarship Funds						0	
26									
27	Financial Aid Loan:								
28	Total Fin. Aid Loa	ns Funds						0	
29									
30	Concessions								
31	Total Concession	Funds						0	
32									
33	Athletics								
34	Total Athletic Fund	ls						0	
35									
36	SGA								
37	Total SGA Funds							0	
38									
39	Agencies								
	Total Agencies Fu	nds						0	
41				I .					
14	Department	ent 💝					4		

Reports Inventory: Available Balance DS Report Budget Reconciliation

2			•				
- 4	В	С	E	F G	H I	. K	М
8				Ai	nnual Budget Reconci	liation	
9				From OFP	Transfer Original	From OFP	Transfer Adjustment
10		Department ID	Annual	Permanent/Original	Perm Transfers	Temporary Adjusted	Temp Transfers
11			Perm Budget	Budgets	Budgets (E&G only)	Budgets	Budgets
12	E&G						
13	Total E&G Funds		0				
14							
15	Carry Forward						
16	Total Carry Forward	Funds	0				
17							
18	Auxiliaries						
19	Total Auxiliary Funds	5	0				
20							
21	Sponsored Research	1					
22	Total Sponsored Res	search Funds	0				
23							
24	Financial Aid Schola						
25	Total Fin. Aid Schol	arship Funds	0				
26							
27	Financial Aid Loans						
28	Total Fin. Aid Loans	Funds	0				
29							
30	Concessions						
31	Total Concession Fu	ınds	0				
32							
33	Athletics						
34	Total Athletic Funds		0				
35							
36	SGA						
37	Total SGA Funds		0				
38							
39	Agencies						
40	Total Agencies Fund	ds	0				
41							

Reports Inventory: Available Balance ES Report

5	ALL EXPENSES			As of Date:	%ASD%				
6				Executive Area:	%SFD,QDEPTID%				
7									
8									
9					Available	Balance			
0		Department ID	Cash Based	Adjusted				Available	
11			Budget	Budget	Pre Enc	Encumbrance	Expenses	Balance	Cash
	E&G								
13	Total E&G Funds							0	
14									
5	Carry Forward								
16	Total Carry Forward	d Funds						0	
17									
18	Auziliaries					_			
19	Total Auxiliary Fun	ds						0	
20									
21	Sponsored Researc	ch							
22	Total Sponsored R	esearch Funds				-		0	
23									
24	Financial Aid Schol	larships							
25	Total Fin. Aid Scho	olarship Funds						0	
26									
27	Financial Aid Loans	5							
28	Total Fin. Aid Loai	ns Funds						0	
29									
30	Concessions								
31	Total Concession I	Funds						0	
32									
	Athletics								
34	Total Athletic Fund	ls						0	
35									
	SGA								
37	Total SGA Funds							0	
38									
	Agencies								
40	Total Agencies Fu	nds						0	
£1									
-	Departm	ont 💝					4	III	

Reports Inventory: The DT report

portsN	amingConvention	n.xls	s - N	/licro	osoft	t Exce	ıl																									-
В	C D E	F	G	Н	1	J	K L	M N	0 1	Q	R	S T	U	V	V :	Х Ү	Z	AA	AB AC	AD A	AE AF	AG	AH	Al	AJ	AK A	L AM	AN	AO AP	AQ	AR	AS
nsaction D	etail															-		-				-				_						
	<u> </u>									-		Pil.																				
	below			brance						Ref		tup 1					, i	9 6	1D Date		ne ne							ъ	7	,		
	, see		ž	ıqu		Туре	Name	1		TAR/	P.	Ost		_	_				9 9		Jmt Lin					≿	eriod Date	Budget Period	Period			
+	e s	42	umbr	Encum	*	7 T	5 S	e #	ğ	eck # ucher/	-		9	Sched	Distrib	9	School	Jist.		Descr	11/		1		Ref	Yea.	ž Per	t P	4.0	i		
Dept Project	Vonetary Account Source *	tua	8		udget	Budget	Vendor	Invoice Check L	Check	Check	ucher	ucher	POLim	Š	Ğ	Req ID	1 0	9		ā	Trans/.		Progra	, ,		Escal	Acctg Pe Budget I	ğ	udaet	î		
		Ac	Enc	Pre	8		<u> </u>				2	70,7		ЬО	90					Ħ		_			Bud				<u> </u>	i		
300101	-945.50 00000 BUD	0.00	0.00	0.00		Xfer Orio		0.00			0 0	عا لتا	0	0	0	0	0	0	00001 2007-0	4 20	8 Permanent S		61			007 10		2007	 	· · ·		
300101	-812,094,00 00000 BUD					Original	j.	0.00			0 0		0	0	0	0	0	0	ALD00 2006-0		445	210	61	ń.		007 10		2007	******* ******		*********	NO
00101	242,000.00 00000 BUD	0.00	0.00	0.00	####	Original		0.0			0 0		0	0	0	0	0	0	ALD00 2007-0	Roll up	51	210	61	1	2	007 7		2007	******	# 444444	******	NO
00101	1,615.00 00000 BUD		0.00			Xfer Adj		0.0			0 0		0	0	0	0	0	0	GC020 2007-0		9 All Accounts			1		007 8			*******			
00101	-1,615.00 00000 BUD 1.614.75 00000 BUD	0.00	0.00			Xfer Adj. Xfer Adi		0.0			0 0		0	0	0	0	0	0	00001 2007-0		9 All Accounts 10 All Accounts			7		007 8 007 8			******** ******* ******** ******			
00101	-141.152.00 00000 BUD	0.00				Xfer Orio	1	0.00			0 0		0	0	0	0	0	0	00001 2007-0		1 All Accounts			ri e		007 8			*******			
00101	18,883.00 00000 BUD	0.00				Xfer Orig		0.0			0 0		0	0	0	0	0	0	00002 2007-1		33 All Accounts	210	61	ń		008 4			'			
00101	-45,000.00 00000 BUD	0.00				Xfer Adj	. [0.0			0 0		0	0	0	0	0	0	00002 2007-1		1 All Accounts			1	_	008 5			*******			
00101	-4,782.25 00000 BUD -435.00 00000 BUD	0.00	0.00			Original Xfer Adi		0.0			0 0		0	0	0	0	0	0	ALD00 2007-1		226 8 All Accounts	210 210	61 61	1		008 6 008 7			**************************************			
00101	-85,000.00 00000 BUD	0.00	0.00	0.00		Xfer Adj.		0.00			0 0		0	0	0	0	0	0	00002 2008-0		2 All Accounts			1		008 7			()			
00101	175,000.00 00000 BUD	0.00				Xfer Adj		0.00			0 0		0	0	0	0	0	0	00002 2008-0		3 All Accounts	210	61	ń		008 11		2008		# '#####	"""""	NC
00101	85,000.00 00000 BUD	0.00				Xfer Adj		0.0			0 0		0	0	0	0	0	0	00002 2008-0		3 All Accounts	210	61	1		008 11		2008		2 444444	: 	NO
00101	-10,000.00 00000 BUD	0.00				Xfer Adj		0.0			0 0		0	0	0	0	0	0	00002 2008-0	6-29	2 All Accounts		61 61	1		008 12		2008		: """""	******	NC
0101	-1,500.00 00000 BUD -6,300.00 00000 BUD	0.00				Xfer Adj. Xfer Adj.		0.0			0 0		0	0	0	0	0	0	00002 2008-0		2 All Accounts 1 All Accounts	210	61	1		008 12 008 12						
0101	-34.134.61 00000 BUD	0.00				Original		0.0			0 0		0	0	0	0	0	0	ALD00 2008-0		51	210	61	ri i		009 3			4 4			
0101	-24,111.00 00000 BUD	0.00	0.00	0.00	####	Original		0.0			0 0)	0	0	0	0	0	0	ALD00 2008-1	Roll up	41	210	61	1		009 5			*******			
0101	15,321.00 00000 BUD	0.00				Original		0.0			0 0		0	0	0	0	0	0	ALD00 2009-0		28	210		1		009 7			*******			
0101	-8,084.00 00000 BUD -10.842.00 00000 BUD	0.00				Original Original		0.0			0 0		0	0	0	0	0	0	ALD00 2009-0		82 15	210 210	61 61	1		009 7 009 8			******* ****** ******* ******			
0101	-3.405.56 00000 BUD	0.00				Original		0.00			0 0		0	0	0	0	0	0	ALD00 2009-0		96	210		ń.		009 9			*******			
0101	-990.95 00000 BUD	0.00				Original		0.0			0 0		0	0	0	0	0	0	ALD00 2009-0		19	210	61	1		009 10		2009	*******		*******	NO
00101	-6,997.25 00000 BUD	0.00	0.00			Original		0.0			0 0)	0	0	0	0	0	0	ALD00 2009-0		148	210	61	1		009 10		2009	******	<i>.</i>	******	NC
00101	73,096.10 00000 BUD -700.60 00000 BUD	0.00	0.00			Adjustme	ent	0.0			0 0)	0	0	0	0	0	0	ALD00 2008-0		57 All Accounts	210 210	61 61	1		009 2		2009	******** ******* ******** ******	: 	******	NC
0101	-93.015.81 00000 BUD	0.00	0.00			Original Original		0.0			0 0)	0	0	0	0	0	0	ALD00 2009-0		232	210	61	1		009 11 009 12			*******			
0101	3,000.00 71100 BUD		0.00			Xfer Adj.		0.0			0 0		0	0	0	0	0	0	00000 2005-0		2 Other Person		61	4		005 9		2005	*******	# * #####	******	NC
0101	1,000.00 71100 BUD		0.00			Xfer Adj		0.0			0 0		0	0	0	0	0	0	00000 2005-0		2 Other Person		61	1		005 10			*******			
0101	12,000.00 71100 BUD	0.00				Xfer Adj		0.00			0 0		0	0	0	0	0	0	00000 2005-0		2 Permanent S 2 Other Person		61 61	1		005 12			******* ****** ******* ******			
0101 0101	400.00 71100 BUD	0.00	0.00			Xfer Adj		0.00			0 0		0	0	0	0	0	0	00000 2005-0		2 Other Person		61	7		005 12 005 12						
0101	167.00 71100 BUD	0.00				Xfer Adi		0.0			0 0)	0	0	0	0	0	0	00000 2005-0		2 Permanent S		61	ri i		006 1			*******			
0101	-6,000.00 71100 BUD	0.00				Xfer Adj		0.0			0 0)	0	0	0	0	0	0	00000 2006-0		2 Other Opera		61	1		006 7			*******			
0101	-242,000.00 71100 BUD	0.00	0.00			Original		0.0			0 0		0	0	0	0	0	0	00001 2006-1		2 Other Opera	tir 210	61	1		007 5						
0101	3,000.00 71100 BUD -3.000.00 71100 BUD	0.00	0.00			Xfer Adj. Xfer Adi		0.0			0 0		0	0	0	0	0	0	00001:2006-0		1 Other Opera 2 Other Opera	tir 210	61 61	1 4		006 12 006 12			**************************************			
0101	242,000.00 71100 BUD	0.00				Xfer Orio	1.	0.00			0 0		0	0	0	0	0	0	00001,2006-0	2-27	1 Other Opera	tir 210	61	4		006 12		2007	******		*********	NO
0101	1,615.00 71100 BUD	0.00				Xfer Adj		0.0			0 0		0	0	0	0	0	0	GC020 2007-0	2-09	9 Other Opera	tir 210	61	1	2	007 8		2007	******	# *****	******	NO
0101	-5,000.00 71100 BUD					Xfer Adj		0.0			0 0		0	0	0	0	0	0	00001 2006-0	6-01	2 OPERATING	C 210	61	1		006 12						
0101	18,883.00 71100 BUD -2,901.89 71100 BUD					Xfer Orig	3.	0.0			0 0		0	0	0	0	0	0	00002 2007-1	0-08	33 Permanent S	a 210	61 61	1		008 4			******* ******************************			
0101 0101	-2,901.89 71100 BUD -45,000.00 71100 BUD					Original Xfer Adi		0.0			0 0		0	0	0	0	0	0	00002 2007-1 00002 2007-1	1_15	9 Other Opera 1 Other Opera	tir 210 tir 210	61	1		008 4 008 5			**************************************			
0101	-2,901.89 71100 BUD					Original	-	0.0			0 0		0	0	0	0	0	0	00002 2007-1	DS - B	9 Other Opera		61	ń		008 5		2008	'uuuuu 'uuuu	# *****	*******	NC
0101	45,000.00 71100 BUD	0.00	0.00	0.00	####	Xfer Adj.		0.0			0 0		0	0	0	0	0	0	00002 2007-1	1-19	1 Other Opera	tir 210	61	1	2	008 5			*******			
0101	-2,901.89 71100 BUD					Original		0.0			0 0		0	0	0	0	0	0	00002 2007-1		9 Other Opera		61	1		008 6			******			
0101	-2,901.89 71100 BUD -2.901.89 71100 BUD					Original Original		0.0			0 0		0	0	0	0	0	0	00002 2008-0		9 Other Opera 9 Other Opera		61 61	1		008 7 008 8			******** ******* ******** ******			
0101	-2,901.89 71100 BUD					Original		0.00			0 0		0	0	0	0	0	0	00002 2008-0		8 Other Opera		61	4		008 9			******* *****			
0101	-2,901.89 71100 BUD	0.00	0.00	0.00	####	Original		0.0			0 0		0	0	0	0	0	0	00002 2008-0	RM - B	9 Other Opera	tir 210	61	1		008 10		2008	*******	# *****	******	NC
0101	-85,000.00 71100 BUD					Xfer Adj		0.0			0 0		0	0	0	0	0	0	00002 2008-0		2 Other Opera		61	1		008 11			*******			
00101	175,000.00 71100 BUD					Xfer Adj	.	0.0			0 0		0	0	0	0	0	0	00002 2008-0		3 Other Opera		61	1		008 11			******* ****** ******* *****			
00101	85,000.00 71100 BUD -2.901.89 71100 BUD					Xfer Adj. Original		0.0		_	0 0		0	0	0	0	0	0	00002 2008-0		3 Other Opera 9 Other Opera		61 61	1		008 11 008 11			**************************************			
00101	-10,000.00 71100 BUD					Xfer Adi		0.00			0 0		0	0	0	0	0	0	00002 2008-0		2 Other Opera			4		008 11			*******			
00101	-1,500.00 71100 BUD	0.00	0.00	0.00	####	Xfer Adj		0.0			0 0		0	0	Ö	0	ō	0	00002 2008-0	6-17	2 Other Opera	tir 210	61	1	2	008 12		2008	******	# 4#####	******	NO
00101	-6,300.00 71100 BUD	0.00	0.00	0.00	####	Xfer Adj.		0.0)		0 0)	0	0	0	0	0	0	00002 2008-0	8.05	1 Other Opera	240	61	4	2	008 12		2008	********	a ' 000000	· ************************************	NO

Type of Report	Before	Now
Detail Budget status Report	DI	Budget Status & Overview (Not nVision)
Salaries Executive Summary	ES	ES
OCO Executive Summary	EC	EC
OPS Executive summary	EO	EO
OOE Executive Summary	EE	EE
Executive Summary	DS	DS



Agenda - Update

- 1. nVision Financial Reports:
 - Variance Analysis
 - Available Budget
- 2. Budget Inquiries & Budget Status Report
- 3. Overview of some useful Queries
- 4. Drill down
- 5. Running Queries & nVision in the Reporting Database

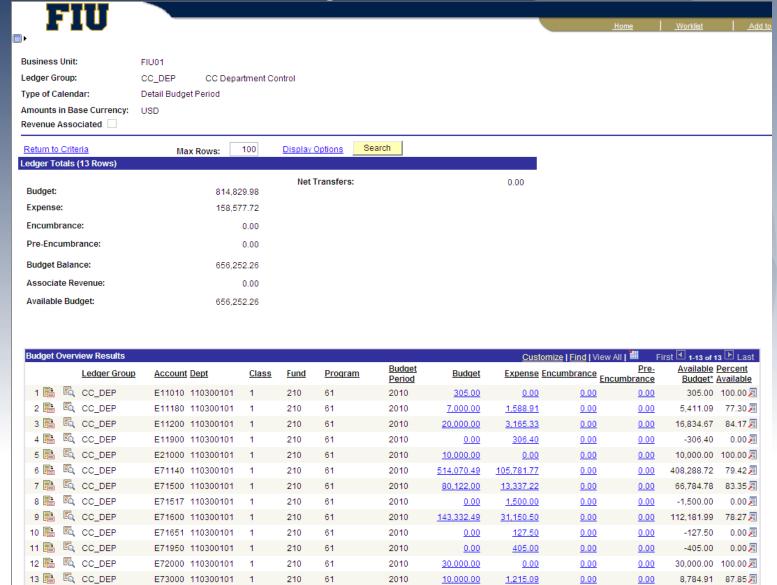


Reports Inventory: Available Balance Budget Status Report

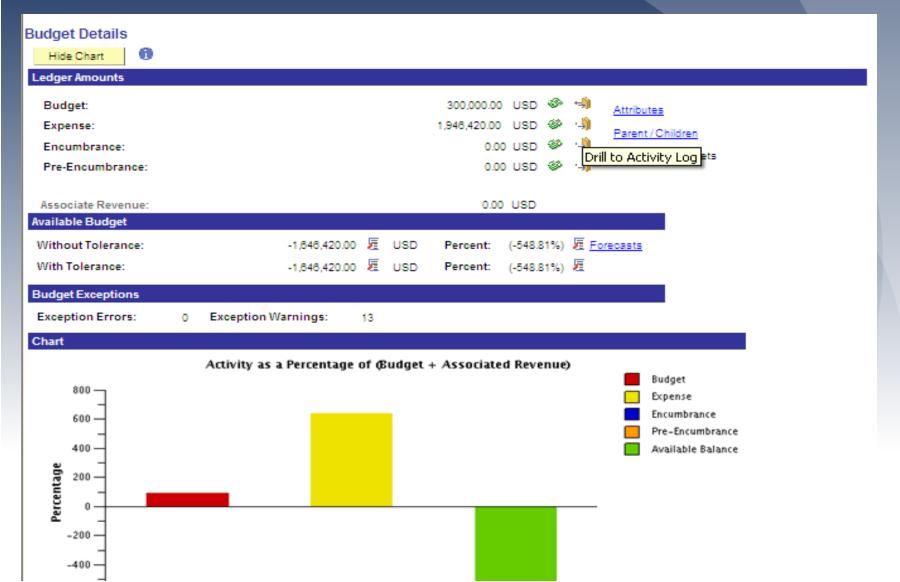
Ledger Group	Description
CC_DEP (Department Child)	Expense budgets, expenses, encumbrances & pre-encumbrances for departments by detail budget account
CC_PRD (Department Parent)	Expense budgets, expenses, encumbrances & pre-encumbrances for departments by department
CC_REV	Budgeted, collected and recognized revenues
CC_PG (Project Child)	Expense budgets, expenses, encumbrances & pre-encumbrances for project by detail budget account
CC_PRP (Project Parent)	Expense budgets, expenses, encumbrances & pre-encumbrances for projects by projectID



Reports Inventory: Available Balance Budget Overview



Reports Inventory: Reconciliation Budget Overview: Drill to Activity Log



Reports Inventory: Reconciliation Budget Overview: Drill to Activity Log

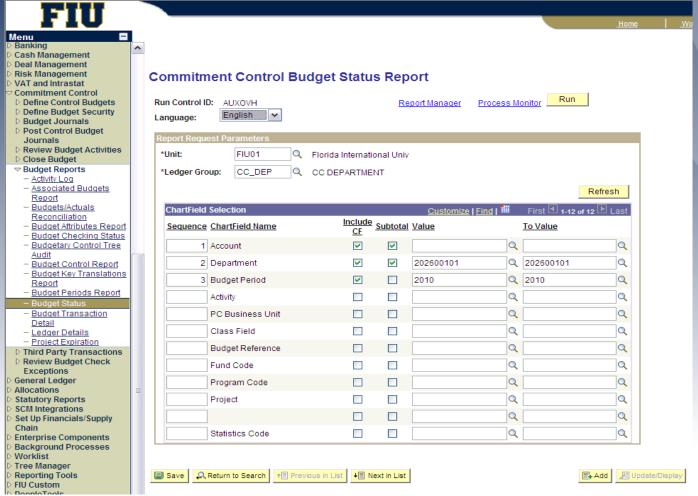
ivity Log

dger: CC DEP EXP

tivity	Log												Customize Find View A	#irst 1-13 of 13	Last 🕒	
	Tran Line	Document Label	<u>Document ID</u>	Ref Bdqt	Account	<u>Dept</u>	Class	Fund	Program Bud Ref	Budget Period	<u>Year</u>	<u>Period</u>	Foreign Amount	Monetary Amount	<u>Tran ID</u>	Tran Date
1 %	P	1 Journal ID:	0000354770	N	E11010	212000001	1	210	11	2009	2009	10	100.00 USD	100.00 USD	0000972958	04/15/2009
19	P	1 Journal ID:	0000354785	N	E11010	212000001	1	210	11	2009	2009	10	1,940,220.00 USD	1,940,220.00 USD	0000972968	04/15/2009
1 %	•	1 Journal ID:	0000354799	N	E11010	212000001	1	210	11	2009	2009	10	100.00 USD	100.00 USD	0000973068	04/16/2009
1 %	•	1 Journal ID:	0000354800	N	E11010	212000001	1	210	11	2009	2009	10	1,000.00 USD	1,000.00 USD	0000973071	04/17/2009
1 %	P	1 Journal ID:	0000354801	N	E11010	212000001	1	210	11	2009	2009	10	1,000.00 USD	1,000.00 USD	0000973073	04/17/2009
1 %	•	1 Journal ID:	0000354803	N	E11010	212000001	1	210	11	2009	2009	10	-1,000.00 USD	-1,000.00 USD	0000973075	04/17/2009
2 %	•	1 Journal ID:	0000354805	N	E11010	212000001	1	210	11	2009	2009	10	-1,000.00 USD	-1,000.00 USD	0000973080	04/18/2009
1 9	•	1 Journal ID:	0000354808	N	E11010	212000001	1	210	11	2009	2009	10	1,000.00 USD	1,000.00 USD	0000973082	04/19/2009
1 %	•	1 Journal ID:	0000354918	N	E11010	212000001	1	210	11	2009	2009	10	1,000.00 USD	1,000.00 USD	0000973160	04/21/2009
1 %	•	1 Journal ID:	0000354933	N	E11010	212000001	1	210	11	2009	2009	10	1,000.00 USD	1,000.00 USD	0000973173	04/21/2009
2 %	•	1 Journal ID:	0000354934	N	E11010	212000001	1	210	11	2009	2009	10	1,000.00 USD	1,000.00 USD	0000973175	04/21/2009
2 %	•	1 Journal ID:	0000354802	N	E11010	212000001	1	210	11	2009	2009	10	1,000.00 USD	1,000.00 USD	0000973188	04/21/2009
2 %	•	1 Journal ID:	0000354993	N	E11010	212000001	1	210	11	2009	2009	10	1,000.00 USD	1,000.00 USD	0000973234	04/22/2009



Reports Inventory: Available Balance Budget Status Report





Reports Inventory: Available Balance Budget Status

PeopleSoft GL BUDGET STATUS REPORT

Report ID: GLS8020

Bus. Unit: FIU01--Florida International Univ

Ledger Grp: CC_DEP -- CC DEPARTMENT

Currency : USD Chartfields Criteria

Dept: 110300101 Account: All values

Budget Period: 2010

Dept	Account	Budget Period	<u>Budget</u>	Assoc Revenue	PreEncumbrance	<u>Encumbrance</u>	Expense	<u>Remaining</u>
110300101	E11010	2010	305.00	0.00	0.00	0.00	0.00	305.00
110300101	E11180	2010	7,000.00	0.00	0.00	0.00	1,588.91	5,411.09
110300101	E11200	2010	20,000.00	0.00	0.00	0.00	3,165.33	16,834.67
110300101	E11900	2010	0.00	0.00	0.00	0.00	306.40	-306.40
110300101	E21000	2010	10,000.00	0.00	0.00	0.00	0.00	10,000.00
110300101	E71140	2010	514,070.49	0.00	0.00	0.00	105,781.77	408,288.72
110300101	E71500	2010	80,122.00	0.00	0.00	0.00	13,337.22	66,784.78
110300101	E71517	2010	0.00	0.00	0.00	0.00	1,500.00	-1,500.00
110300101	E71600	2010	143,332.49	0.00	0.00	0.00	31,150.50	112,181.99
110300101	E71651	2010	0.00	0.00	0.00	0.00	127.50	-127.50
110300101	E71950	2010	0.00	0.00	0.00	0.00	405.00	-405.00
110300101	E72000	2010	30,000.00	0.00	0.00	0.00	0.00	30,000.00
110300101	E73000	2010	10,000.00	0.00	0.00	0.00	1,215.09	8,784.91
	Subt	otal for Dept 110300101 :	814,829.98	0.00	0.00	0.00	158,577.72	656,252.26
	Gran	nd Total :	814,829.98	0.00	0.00	0.00	158,577.72	656,252.26



Page No. 1 Run Date 10/21/2009

Run Time 13:37:16

Agenda - Update

- 1. nVision Financial Reports:
 - Variance Analysis
 - Available Budget
- 2. Budget Inquiries & Budget Status Report
- 3. Overview of some useful Queries
- 4. Drill down
- 5. Running Queries & nVision in the Reporting Database



Useful Queries

Query Name	Description
REQUISITION_WORKFLOW_ROUTING	List of employees involved in approving a requisition by Requisition ID
FIU_DEPT_APPROVERS	Lookup Expense Managers 1 & 2 (Approvers) and Organizational department by deptID
FIU_GL_TRANDATA_BYDATE	Detail transaction data for committed (enc & pre)/ paid expenses as well as budget by deptID
FIU_GL_DEPT_PROJ_LOOKUP	Lookup Fund / PCS/ Class associated with a deptID or Org dept/Fund/Class/PCS/PCBU/Activity for a project



Agenda - Update

- 1. nVision Financial Reports:
 - Variance Analysis
 - Available Budget
- 2. Budget Inquiries & Budget Status Report
- 3. Overview of some useful Queries
- 4. Drill down
- 5. Running Queries & nVision in the Reporting Database

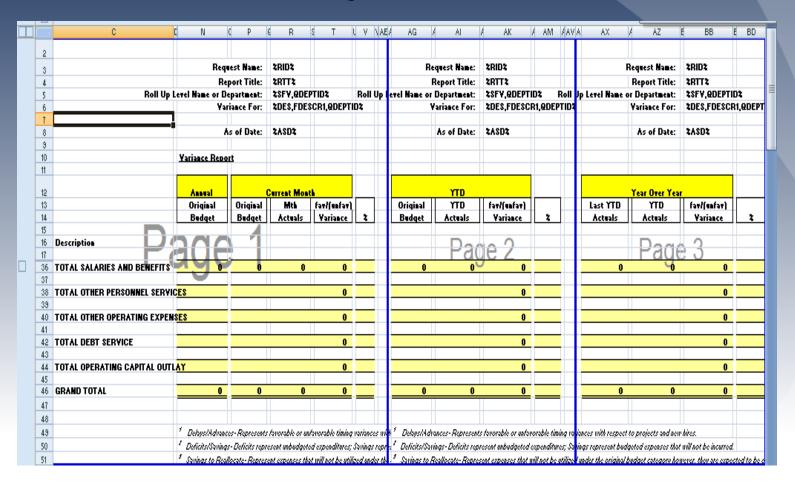


<u>STEP 1 One time</u>: Follow instructions found at http://panthersoft.fiu.edu/faculty_downloads.html



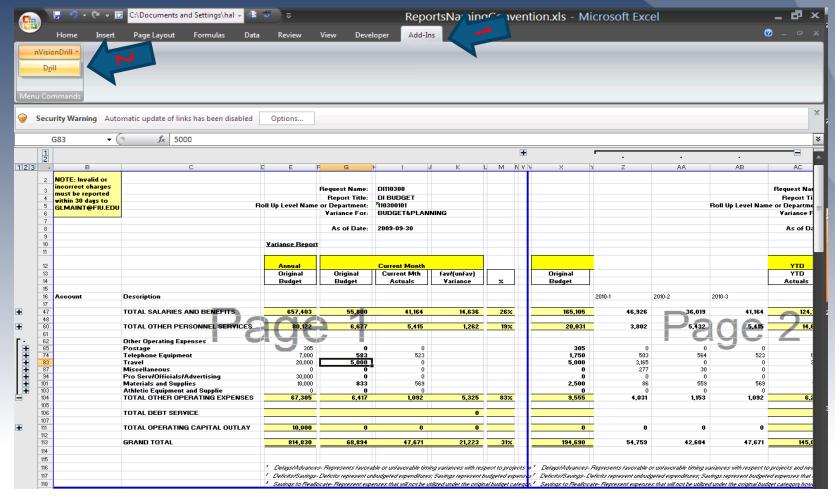


Step 2: Open the nVision report and select the cell you would like to get transaction details on



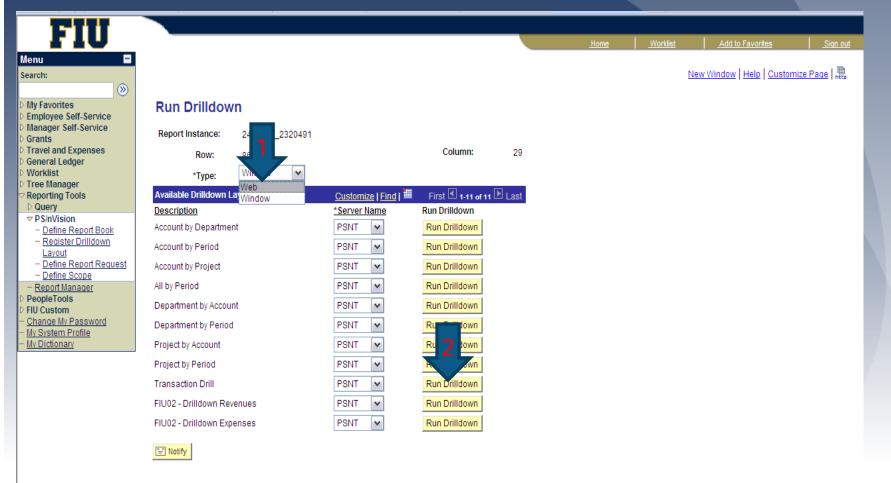


Step 3: Call the drill down Add-in



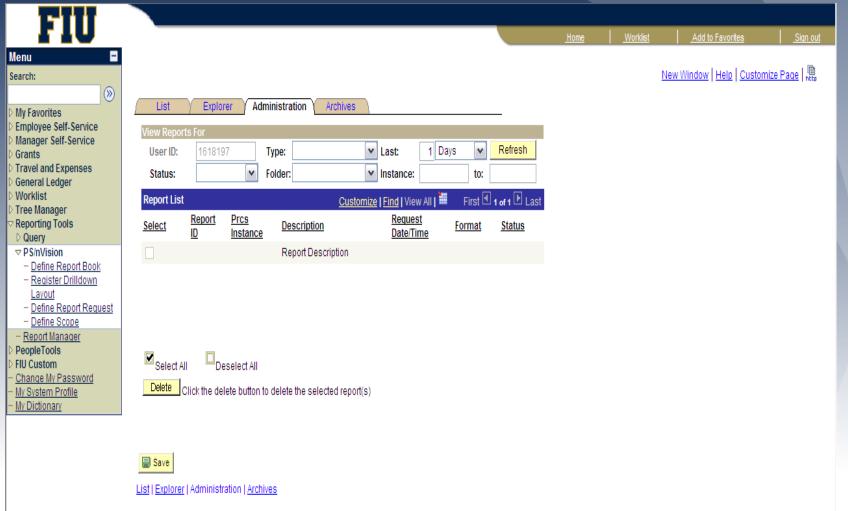


Step 4: Select type of drill down





Step 4: Pickup the report





Running Queries & nVision in the Reporting Database

DEMO

